

TSSS2600

Vishay Telefunken

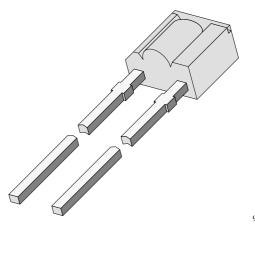
GaAs IR Emitting Diode in Side View Miniature Package

Description

TSSS2600 is a miniature infrared emitting diode in GaAs on GaAs technology, molded in a clear, untinted plastic package with cylindrical side view lens. The device is spectrally matched to silicon photodiodes and phototransistors.

Features

- Low forward voltage
- Suitable for DC and high pulse current operation
- Side view emitter for miniature design
- Horizontal angle of half intensity $\pm 25^{\circ}$
- Vertical angle of half intensity $\pm 60^{\circ}$
- Peak wavelength $\lambda_p = 950 \text{ nm}$
- High reliability
- · Good spectral matching to Si photodetectors



94 8672

Applications

Infrared source in miniature light barriers or reflective sensor systems with short transmission distances and low forward voltage requirements. Matching with silicon PIN photodiodes or phototransistors (e.g. TEST2600)

Absolute Maximum Ratings

 $T_{amb} = 25^{\circ}C$

| Parameter | Test Conditions | Symbol | Value | Unit |
|-------------------------------------|----------------------------------|-------------------|---------|------|
| Reverse Voltage | | V _R | 5 | V |
| Forward Current | | ١ _F | 100 | mA |
| Peak Forward Current | $t_p/T = 0.5, t_p = 100 \ \mu s$ | I _{FM} | 200 | mA |
| Surge Forward Current | t _p = 100 μs | I _{FSM} | 2 | А |
| Power Dissipation | | Pv | 170 | mW |
| Junction Temperature | | Тi | 100 | °C |
| Operating Temperature Range | | T _{amb} | -55+100 | °C |
| Storage Temperature Range | | T _{stg} | -55+100 | °C |
| Soldering Temperature | $t \leq 5$ sec, 2 mm from case | T _{sd} | 260 | °C |
| Thermal Resistance Junction/Ambient | | R _{thJA} | 450 | K/W |

Vishay Telefunken



Basic Characteristics

| Tamb | = | 25° | С |
|------|---|-----|--------|
| 'amb | _ | 20 | \sim |

| Parameter | Test Conditions | Symbol | Min | Тур | Max | Unit |
|-------------------------------------|--|------------------|-----|------|-----|-------|
| Forward Voltage | $I_F = 100 \text{ mA}, t_p = 20 \text{ ms}$ | V _F | | 1.25 | 1.6 | V |
| | $I_{F} = 1.5 \text{ A}, t_{p} = 100 \mu\text{s}$ | V _F | | 2.2 | | V |
| Temp. Coefficient of V _F | $I_{F} = 100 \text{mA}$ | TK _{VF} | | -1.3 | | mV/K |
| Reverse Current | $V_R = 5 V$ | I _R | | | 100 | μA |
| Junction Capacitance | $V_{R} = 0 V, f = 1 MHz, E = 0$ | Ci | | 30 | | pF |
| Radiant Intensity | $I_F = 100 \text{ mA}, t_p = 20 \text{ ms}$ | l _e | 1 | 2.6 | | mW/sr |
| | $I_{F} = 1.5 \text{ A}, t_{p} = 100 \mu\text{s}$ | Ι _e | | 25 | | mW/sr |
| Radiant Power | $I_{F} = 100 \text{ mA}, t_{p} = 20 \text{ ms}$ | φe | | 20 | | mW |
| Temp. Coefficient of ϕ_e | I _F = 100 mA | TK_{\Phie} | | -0.8 | | %/K |
| Angle of Half Intensity | horizontal | φ1 | | ±25 | | deg |
| | vertical | φ2 | | ±60 | | deg |
| Peak Wavelength | I _F = 100 mA | λρ | | 950 | | nm |
| Spectral Bandwidth | I _F = 100 mA | Δλ | | 50 | | nm |
| Temp. Coefficient of λ_p | I _F = 100 mA | $TK_{\lambda p}$ | | 0.2 | | nm/K |
| Rise Time | I _F = 100 mA | t _r | | 800 | | ns |
| | I _F = 1.5 A | t _r | | 400 | | ns |
| Fall Time | I _F = 100 mA | t _f | | 800 | | ns |
| | I _F = 1.5 A | t _f | | 400 | | ns |

Typical Characteristics ($T_{amb} = 25^{\circ}C$ unless otherwise specified)

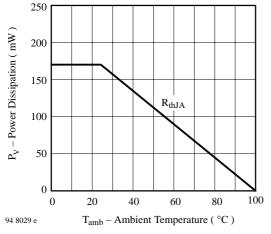


Figure 1. Power Dissipation vs. Ambient Temperature

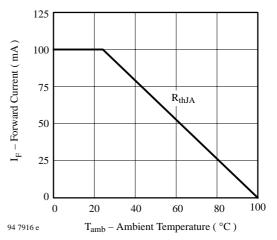
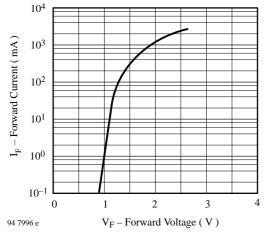


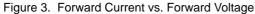
Figure 2. Forward Current vs. Ambient Temperature

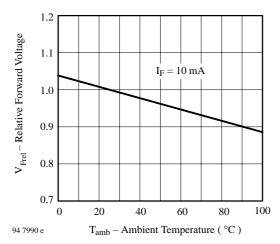


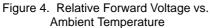
TSSS2600

Vishay Telefunken









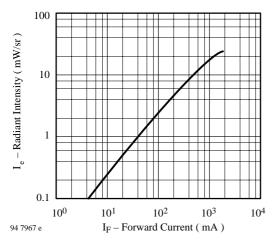


Figure 5. Radiant Intensity vs. Forward Current

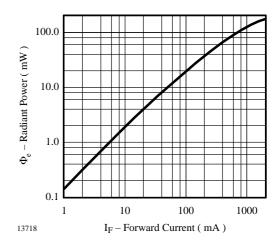


Figure 6. Radiant Power vs. Forward Current

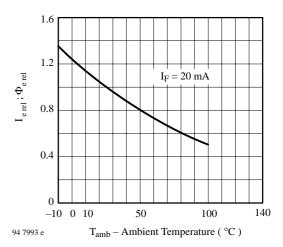


Figure 7. Rel. Radiant Intensity\Power vs. Ambient Temperature

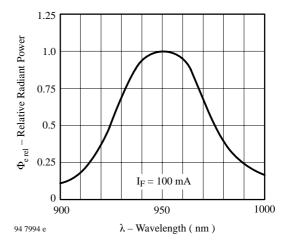
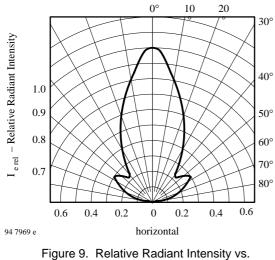


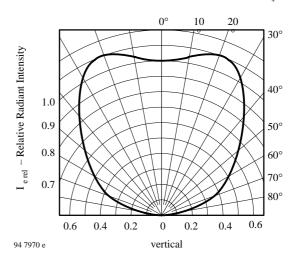
Figure 8. Relative Radiant Power vs. Wavelength

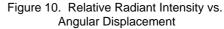
TSSS2600

Vishay Telefunken

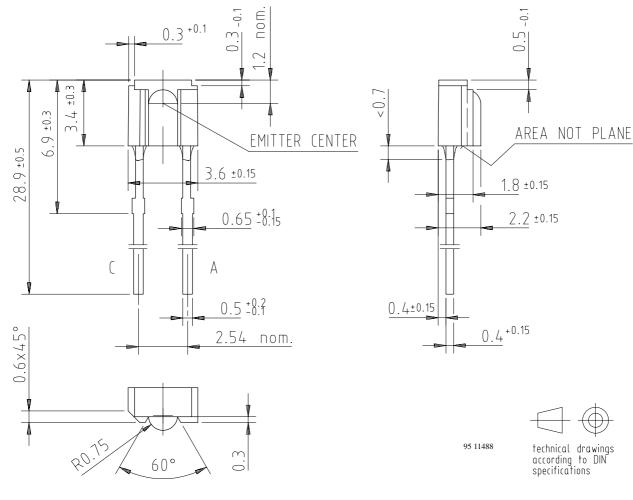








Dimensions in mm





technical drawings according to DIN specifications

www.vishay.de • FaxBack +1-408-970-5600 4 (5)

Document Number 81042 Rev. 2, 20-May-99



Vishay Telefunken

Ozone Depleting Substances Policy Statement

It is the policy of Vishay Semiconductor GmbH to

- 1. Meet all present and future national and international statutory requirements.
- 2. Regularly and continuously improve the performance of our products, processes, distribution and operating systems with respect to their impact on the health and safety of our employees and the public, as well as their impact on the environment.

It is particular concern to control or eliminate releases of those substances into the atmosphere which are known as ozone depleting substances (ODSs).

The Montreal Protocol (1987) and its London Amendments (1990) intend to severely restrict the use of ODSs and forbid their use within the next ten years. Various national and international initiatives are pressing for an earlier ban on these substances.

Vishay Semiconductor GmbH has been able to use its policy of continuous improvements to eliminate the use of ODSs listed in the following documents.

- 1. Annex A, B and list of transitional substances of the Montreal Protocol and the London Amendments respectively
- 2. Class I and II ozone depleting substances in the Clean Air Act Amendments of 1990 by the Environmental Protection Agency (EPA) in the USA
- 3. Council Decision 88/540/EEC and 91/690/EEC Annex A, B and C (transitional substances) respectively.

Vishay Semiconductor GmbH can certify that our semiconductors are not manufactured with ozone depleting substances and do not contain such substances.

We reserve the right to make changes to improve technical design and may do so without further notice.

Parameters can vary in different applications. All operating parameters must be validated for each customer application by the customer. Should the buyer use Vishay-Telefunken products for any unintended or unauthorized application, the buyer shall indemnify Vishay-Telefunken against all claims, costs, damages, and expenses, arising out of, directly or indirectly, any claim of personal damage, injury or death associated with such unintended or unauthorized use.

> Vishay Semiconductor GmbH, P.O.B. 3535, D-74025 Heilbronn, Germany Telephone: 49 (0)7131 67 2831, Fax number: 49 (0)7131 67 2423